Member: Submitting a PCS eResume

Introduction

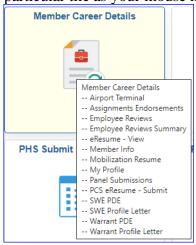
This guide provides the procedures for submitting a PCS eResume using Self Service in Direct Access (DA).

Information

- Only one eResume may be submitted per day. Any corrections/updates will have to be made on the following day after submission.
- Due to maintenance of important historical data, DA does not allow for deletions of incorrect eResumes. Be sure the document you are submitting is correct, to prevent having unwanted information pending in your My Endorsements section as well as your endorsers Requests section.
- When completing a new PCS eRésumé do not open multiple instances of DA with additional PCS eRésumé windows. Going back and forth between multiple PCS eRésumé windows may result in unexpected behavior (Example: Duplicate choices) and data file corruption.

Changes to Direct Access Homepage

You will notice a change in how Direct Access displays upon login. There is a new "hover' feature that shows what is covered under a particular tile as your mouse moves over the tile as shown below.



Procedures See below.

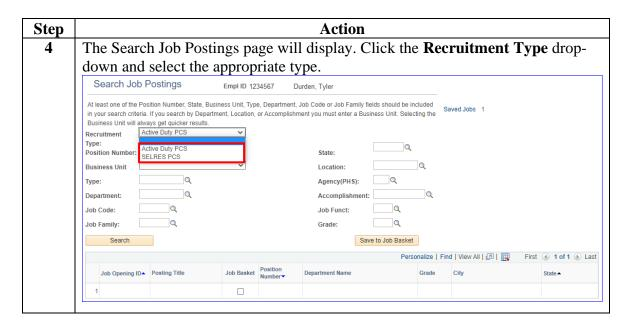


Procedures,

continued

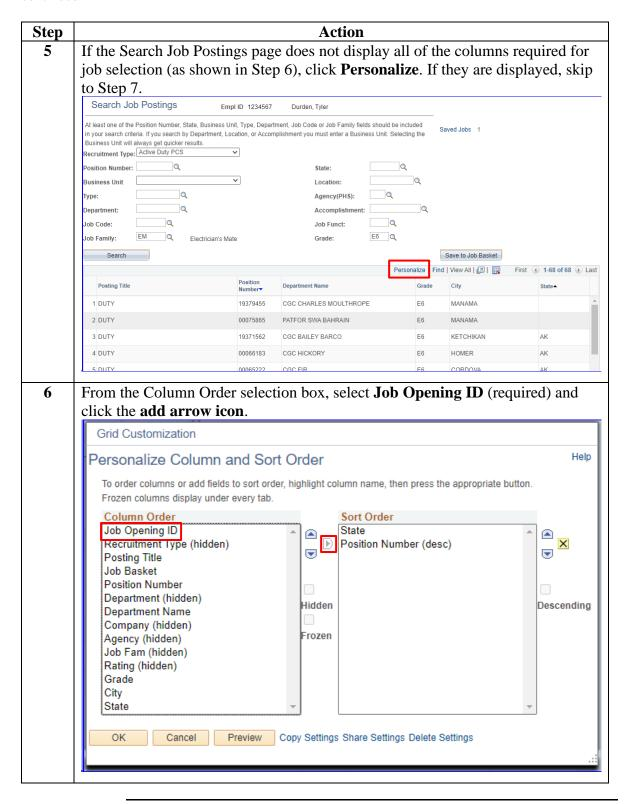


Procedures, continued

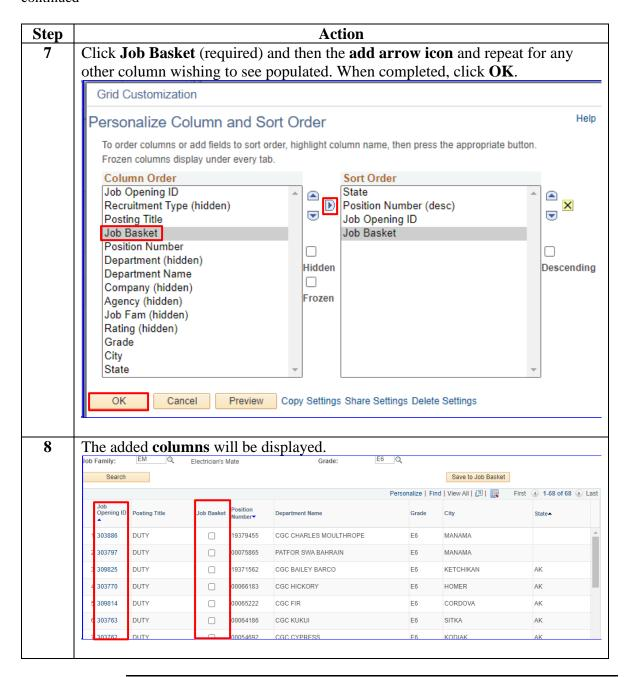


Procedures,

continued



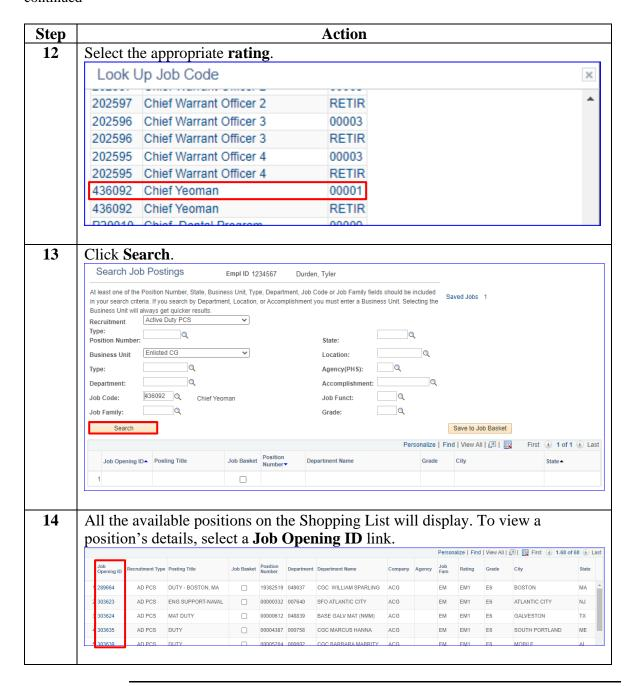
Procedures, continued



Procedures, continued

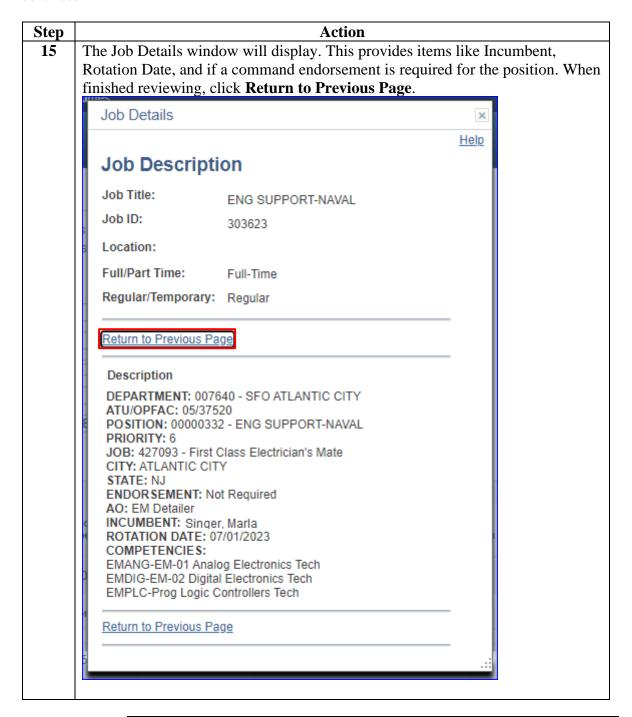
Step	Action	
9	Click the Business Unit drop-down and select the appropriate item.	
	Search Job Postings Empl ID 1234567 Durden, Tyler	
	At least one of the Position Number, State, Business Unit, Type, Department, Job Code or Job Family fields should be included	
	in your search criteria. If you search by Department, Location, or Accomplishment you must enter a Business Unit. Selecting the Business Unit will always get quicker results. Saved Jobs 1	
	Recruitment Active Duty PCS	
	Type: Position Number: Q State:	
	Business Unit Location:	
	Type: Cadet CG Agency(PHS): Q Enlisted CG	
	Department: Officer CG Accomplishment: Q	
	Job Code: Job Funct: 4	
	Job Family:Q Grade:Q	
	Search Save to Job Basket	
	Personalize Find View All 🔁 👪 First 🕟 1 of 1 🕦 Last	
	Job Opening ID▲ Posting Title Job Basket Number▼ Department Name Grade City State▲	
10	Click on the Job Code look-up.	
	•	
	NOTE: Searching by Job Family and Grade is also a viable search option.	
	Recruitment Active Duty PCS Recruitment Active Duty PCS	٦
	Type:	
	Position Number: State:	
	Business Unit Enlisted CG Location:	
	Type: Agency(PHS):	
	Department:Q Accomplishment:Q	
	Job Code: Job Funct: Q	
	Job Family: Grade:	
	Search Save to Job Basket	
11	Select <i>contains</i> from the Description drop-down and type in a unique word to	
11		
	narrow your search results for the rate you want. Click Look Up .	1
	Look Up Job Code	
	Holo. A	
	Help 📤	
	Job Code begins with ✓	
	Description contains v chief	
	Set ID begins with ✓	
	Look Up Clear Cancel Basic Lookup	
		I

Procedures, continued



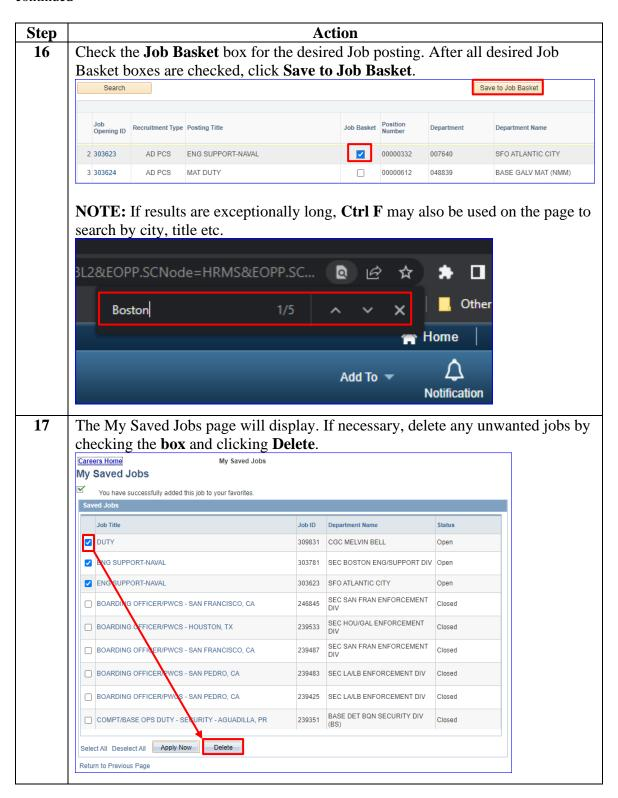
Procedures,

continued

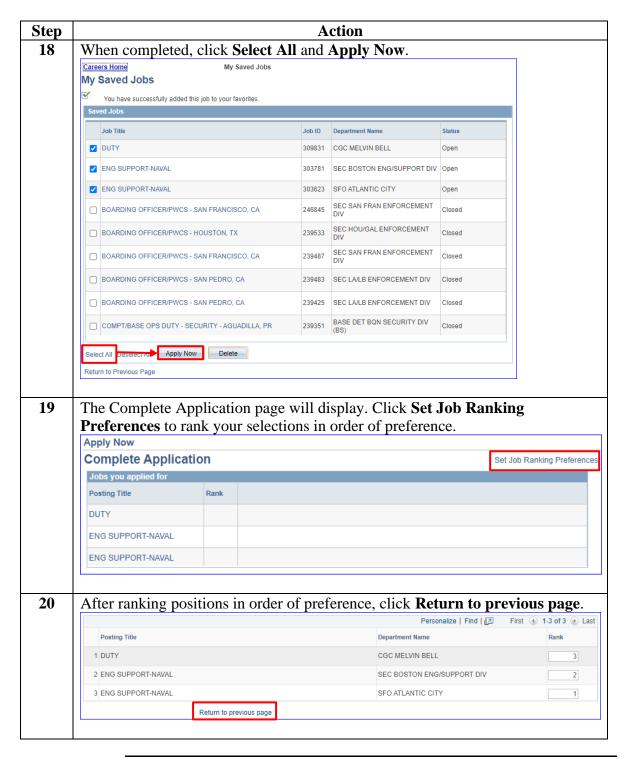


Procedures,

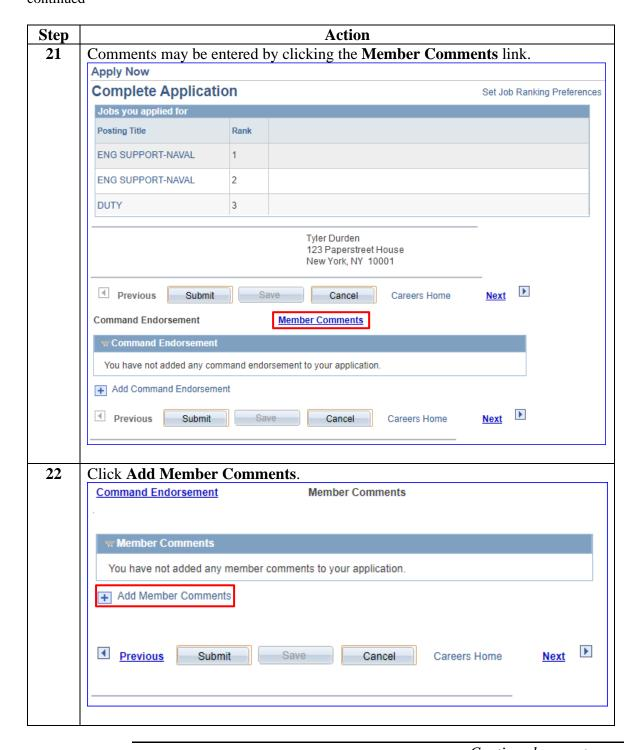
continued



Procedures, continued

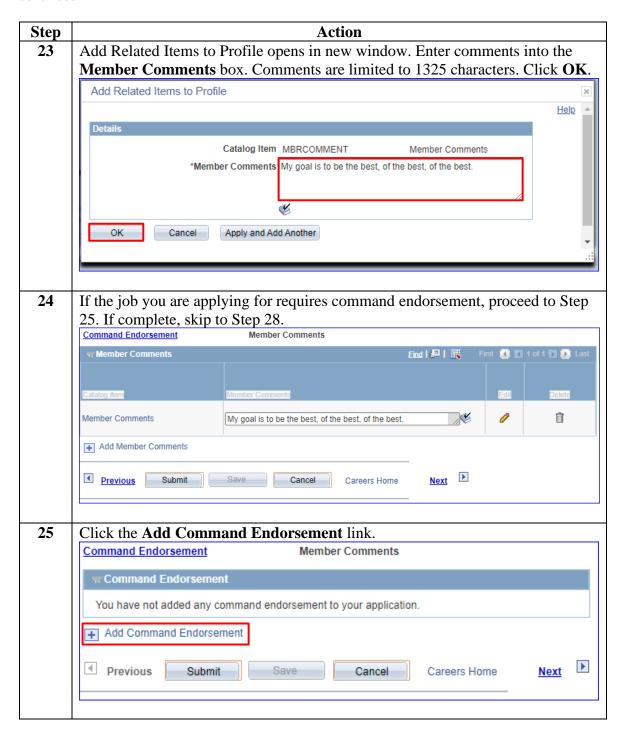


Procedures, continued

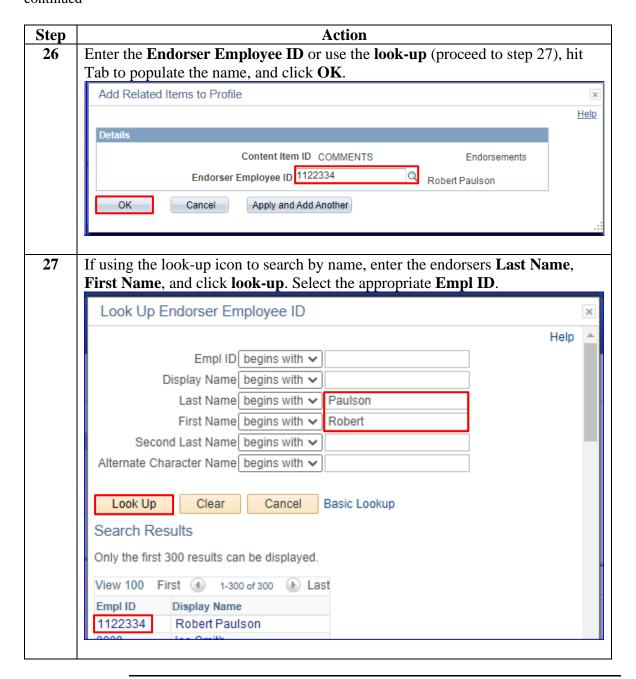


Procedures,

continued



Procedures, continued



Procedures,

continued

